

RACE App +



INSTRUCTION MANUAL For Specialists

Prepared by: Nicki Ordano, Project Coordinator Shared Care, Vancouver

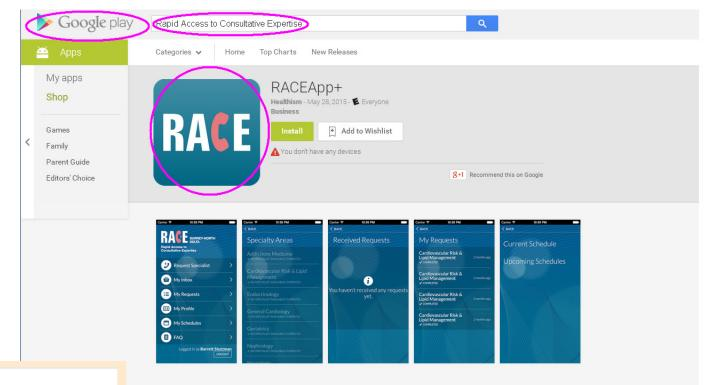
Version 1.2 (July 2015)

STEP 1 – Download RACE app to your desktop or smart phone

- Desktop go to <u>www.raceapp.ca</u>
- To download to Android phone –see slide 3
- To download to iphone see slide 4
- To download to Blackberry see slide 5



To download from AndroidStore





Description


The RACE Service is an iPhone app that provides a mechanism for physicians in the Vancouver and Surrey-North Delta area to connect with each other for quick advice on clinical matters. The goal is to provide a reliable, 'easyto-use' service that supports timely access to expert advice that can result in better collegial interaction and relationships between physicians and increase opportunities for learning.

The service is for Family and Specialist Physicians who would like quick advice from a colleague with expertise in various areas. Nurse Practitioners and Medical Residents may also use the service.

ROCE

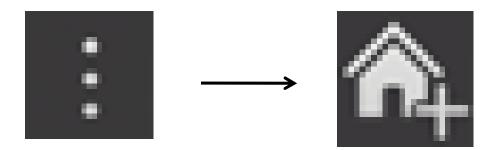
To download from iTunes (Apple)

https://itunes.apple.com/ca/app/raceapp+/id954258171?mt=8



To download from Blackberry

Go to <u>www.raceapp.ca</u> insider their browser, then tap the following icons

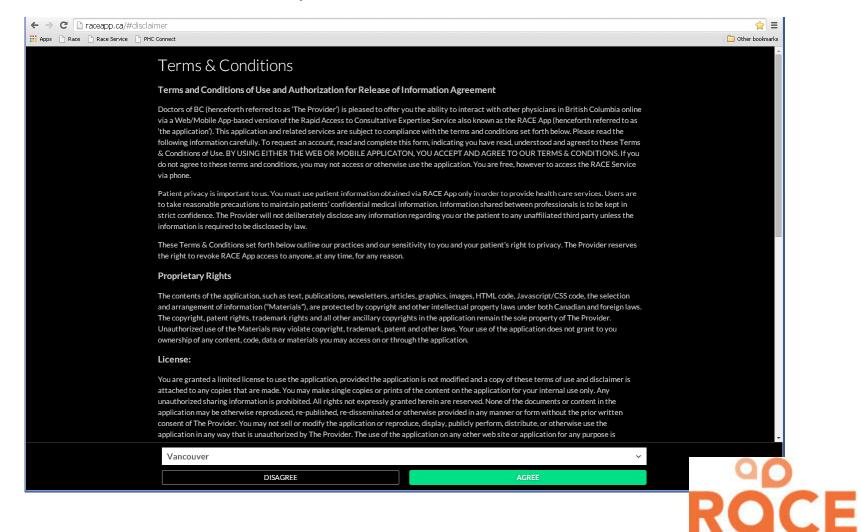


This will save the RACEapp link to your home page.



STEP 2 – Terms and Conditions

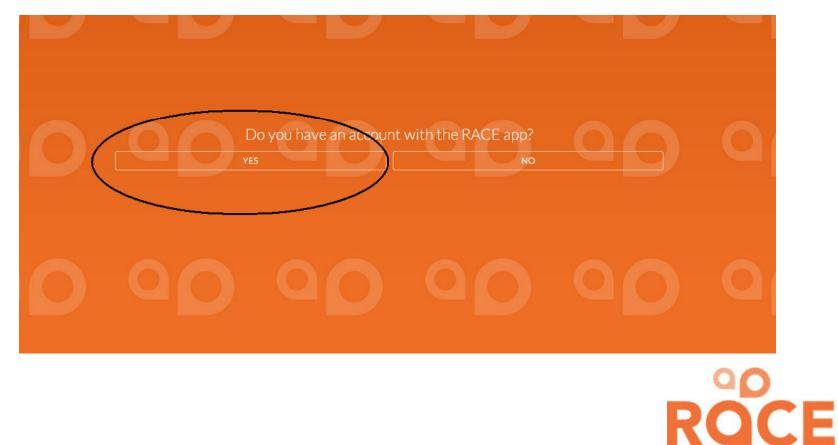
Select Vancouver as your site and AGREE to the disclaimer



STEP 3 – Sign into your account

Click yes and sign in with your assigned log in and password.

If you don't yet have a RACE account, visit **www.raceapp.ca**, and follow the steps to create your account.

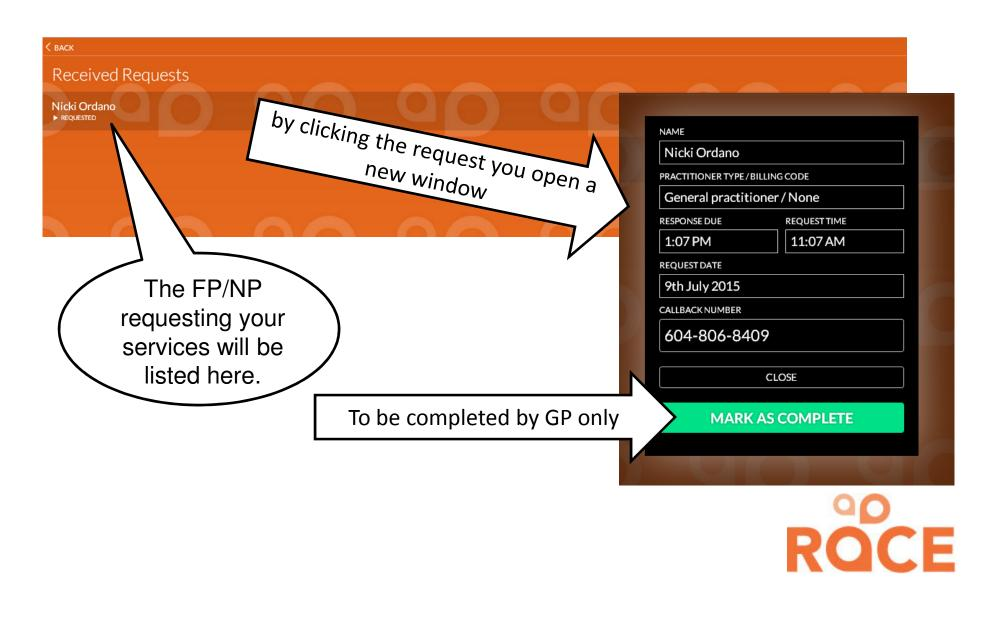


STEP 4 – Congratulations!

You have successfully logged into your account for RACEapp+.



Your inbox will look like:



Thank you for the using the RACE service



Any Questions? - contact:

RACE Vancouver Island Direct Line: 250 658 3303 info@sidfp.com